

VISOR® Product Overview

VISOR® vision sensors for factory automation



Calibration of vision sensors

Metric world and robot coordinates at a mouse click.



Increased efficiency when setting up vision sensors:

Vision sensor intelligence has risen continuously over recent years and can be trusted with more and more complex tasks. The calibration function offered by the VISOR® series is a prime example: it saves considerable time when setting up pick and place applications, as there is no need for programming in the robot control system or PLC. This represents a significant boost in efficiency both for users and integrators.



Contents

SensoPart: innovative, flexible, practical	Page 4
Compact image processing systems in a sensor	Page 6
Overview of vision sensors	Page 12
VISOR®: detectors, tools and interfaces	Page 16
VISOR®: versions and system descriptions	Page 20
Technical data	Page 36
Accessories	Page 38

Vision with foresight

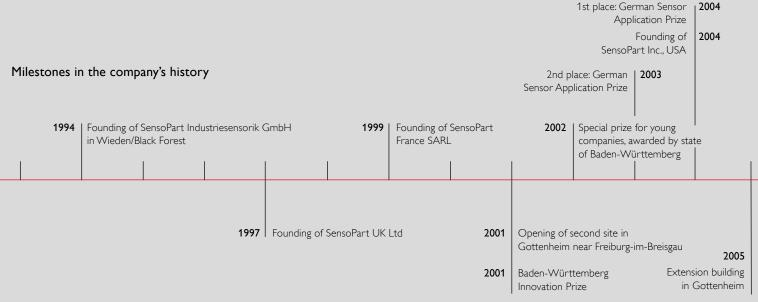
At SensoPart we already anticipate the future of automation



"Our standard is not what is possible today, but the vision of what will be achievable in future" – this has been our credo since the founding of SensoPart in 1994. Our aim is to remain one step ahead and be able to offer our customers the most innovative products on the market.

When we have identified a path as correct we follow it consistently. As a **family-run company** we can act independently and as we see fit – a major prerequisite for the extremely successful development that SensoPart has achieved since its start.

Successful products, now considered indispensable for modern factory automation, have been created from the many future-oriented ideas of earlier days. But we do not simply rest on our laurels — because we still have many ideas for the future. Here the future concepts of **Industry 4.0** are playing an important role for us. Some of them have already been implemented with our products.







"Dependability, responsibility and trust"

SensoPart is a family-run German company and this also influences our attitude towards work: we believe that dependability is important, we take responsibility for our activities, and we value close and trusting relations within the company as well as with our customers and business partners.

Nam

Dr. Theodor Wanner,

Founder and Managing Director of SensoPart

2006	Baden-Württemberg Innovation Prize					Auton	nation Award	2014	Innov	tems Design ators Award evel Award)	2017	
								logis		pening of the oduction and Gottenheim		
		2009	Freiburg		2012	Founding of					2019	
			Innovation Pr	ize		SensoPart Ch	hina				25 years of	
											SensoPart	

2008 ''Top 100" Innovation Prize

Thoroughly equipped

Sophisticated design and extensive features





- Integrated processing unit with high-performance processor
- Robust and vibration-resistant metal housing, IP 65 / IP 67
- Compact dimensions:
 71 x 45 x 45 mm

• Status LEDs



- Simple and flexible installation using dovetail mount
- Extensive range of mounting accessories and holders

Power supply and I/O, M12, 12-pin

- Power supply
- I/Os
- Encoder
- External lighting

Configuration and data output, Ethernet, M12, 4-pin

- Ethernet
- EtherNet/IP
- PROFINET
- sFTP/SMB archiving
- SensoWeb

Unpack, **set up** – it's ready to run! Vision sensors have never been as easy and intuitive to use despite unprecedented levels of performance. The VISOR® is ready in just a few mouse clicks. Thanks to VISOR® technology from SensoPart, there is now a simple and effective solution for even the most challenging vision tasks. Whether these involve complex object shapes, color detection, data matrix codes, fluorescent display elements – our application-specific vision sensors reliably detect all relevant object characteristics.

Setup requires just a few simple steps

Complex tasks made easy - with VISOR® software packages

SensoFind

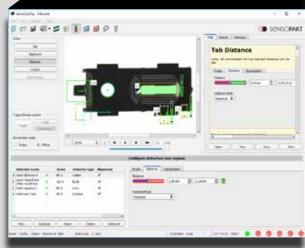
Lists all the VISOR® vision sensors available in the network. Configuration or Viewer mode can be accessed directly from here and offline simulation can also be started.



SensoConfig

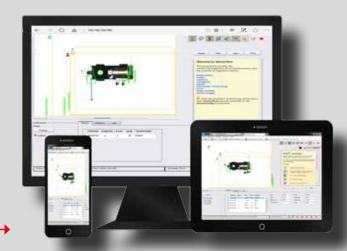
VISOR® configuration software.

Complex inspection tasks can be easily set up in a step by step process. The effect of each setting is immediately visible on the screen. Comprehensive logic functions enable the direct assignment of complex inspection results to one of six digital result outputs. The integrated image recorder, which enables error analysis and simulations, is also very useful.

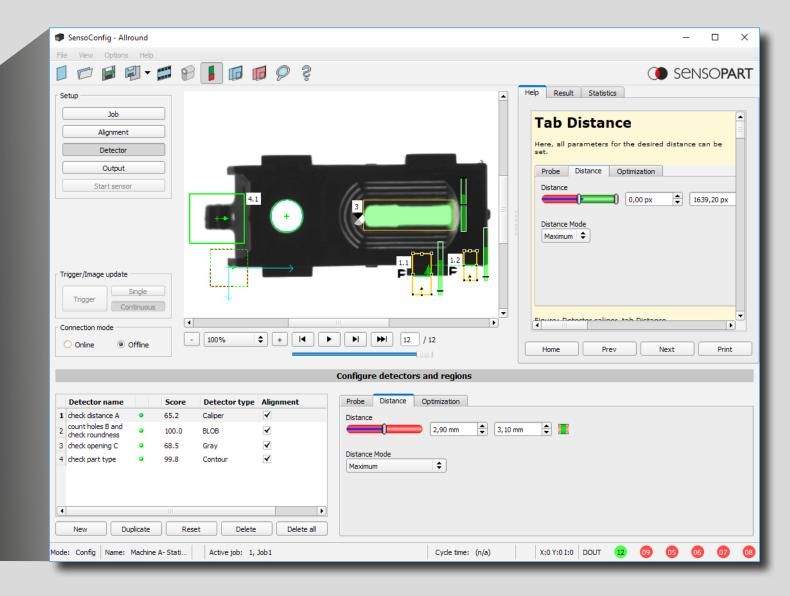


SensoView & SensoWeb

Once configuration has been completed, the vision sensor operates as a free-standing unit- i.e. without a PC connection. Data can of course be called up at any time while the sensor is running: a unique viewer software 'SensoView' with restricted user rights is available for this purpose – inadvertent changes to configuration settings are thus reliably avoided. 'SensoWeb'' enables easy connection to system visualisation by web browser. Professional image processing is that simple!







Step by step guide

- 1. Set up job and image
- 2. Set up image tracking and detectors
- 3. Result output/communication

A convincing portfolio

An impressive range of outstanding sensors

Advantages of VISOR® vision sensors

- Universal interface for all VISOR® devices, which means universal PLC modules
- Versions with increased depth of field, motorised focus adjustment
- PROFINET (Conformance Class B) with update rate of 4 ms, incl. image transmission via Ethernet
- Easily configurable image processing tools and preprocessing filters for reliable evaluation
- Image resolution can be scaled in software for high-speed analysis
- Standardised electrical and mechanical design
- ONE VISOR® software for ALL versions this minimises the need for training



VISOR® red VISOR® white VISOR® infrared



VISOR® C-mount

Easily extendible

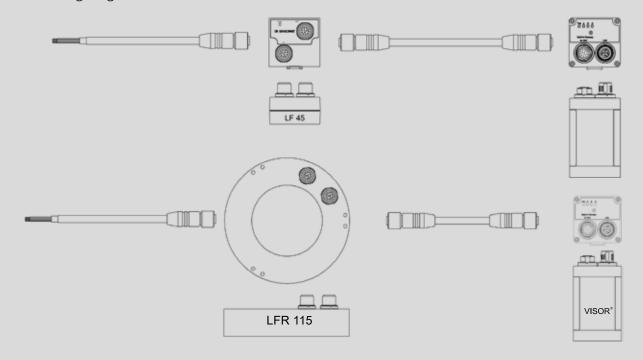


Innovative and user-friendly accessory and mounting concept



The MG 3A mounting bracket can be combined with mechanical accessories and external lighting.

External lighting can be controlled via VISOR®.




External lighting (panel light LF 45, ring light LFR 115, spot illumination LS) can be connected directly between the vision sensor and power supply.

VISOR® vision sensors

Image processing can be so easy.

VISOR® Allround

VISOR® Object



VISOR® Allround Object detection and identification in one device

- All evaluations ("Detectors") of VISOR® Object and VISOR® Code Reader united in one device
- Highly accurate evaluation via 5 megapixel chip
- Powerful color detection of version with color chip
- Ethernet, Profinet and EtherNet/IP are available for data communication

VISOR® Object


Reliable detection and classification of objects

- Detectors for presence and completeness checks as well as for simple measurement tasks
- Precise determination of X/Y position, orientation and tracking
- Highly accurate evaluation via 5 megapixel chip
- Comprehensive logic and calculation functions for maximum flexibility
- Flexible definition of output data for easy communication with PLC or PC

VISOR® Object Color


Improved object detection through supplementary color information

- All functions of VISOR® Object
- Detectors for identifying, checking and differentiating color
- Powerful color detection, even with small color nuances or fluorescent components
- · Powerful part-finding and tracking
- Up to 8 digital switching outputs



VISOR® Robotic

VISOR® Code Reader



VISOR® Robotic

The expert for robotics applications

- Compact and lightweight housing for moving or stationary applications
- Calibration methods tailored to the application
- 2D or 3D localisation in robot coordinates
- Simplified setup through 3D gripper point transformation.
- Less robot programming when images are captured in diverse positions
- Different hardware versions up to 5 megapixel chip

VISOR® Code Reader standard Reading of barcodes and data matrix codes

- Flexible definition of output data (header, trailer, net data)
- String comparison with signalling via the digital switching output

VISOR® Code Reader Adv. / Prof.

Reading of barcodes and data matrix codes, as well as detection of optical characters (OCR)

- Reads bar codes as well as printed and directly marked data matrix codes reliably; can also read several codes simultaneously and combinations of 1D/2D codes
- Evaluation of quality parameters according to ISO/IEC 15415 and AIM DPM 2006
- Supplementary object detection for features outside the code with "Professional" version

Camera + software = vision!

With its portfolio of vision solutions, SensoPart covers the entire spectrum of industrial image processing. Our VISOR® vision sensors are based on a powerful smart camera in a compact sealed sensor housing with a standardised dovetail mount. They also feature integrated signal processing, LED lighting (white, red, infrared), data interfaces and digital I/Os, integrated lens or C-mount as well as user-friendly configuration software.

Product overview VISOR® vision sensors

Esta Maria	VISOR® A	Allround	VISOR	[®] Object
	Presence, completer position check, color, red codes, text,	ading of barcodes, data	Presence, completeness, measureme position check, color	
	Advanced	Professional	Standard	Advanced
Resolution				
V10 (800 x 600): Mono Color	✓	-		✓
Images per second: Mono Color	75 50	_	75	50
V20 (1440 × 1080): Mono Color	✓		-	✓
Number of images per second: Mono Color	40	20	-	40 20
V50 (2560 × 1936): Mono Color	-	✓	-	✓
Images per second: Mono Color	-	22 8	-	22 8
Lighting		white, r	red1, infrared¹	
Multishot (Mono)	✓			_
Target laser	✓		-	✓
Lenses				
V10 wide medium narrow c-mount	✓ ✓ ✓ ✓	_	√ √ √ −	√ √ √ √
V20 wide medium narrow c-mount	✓ ✓	√ √	- - - -	V V V V
V50 wide medium narrow c-mount	_ ' '	- - - ✓	- - - -	- - - -
Interfaces			Net/IP/PROFINET	1 1 1
Inputs outputs selectable	2 2		2 2 4	2 2 6
Encoder input	Z Z	•	-	Z Z 0 ✓
Ethernet EtherNet/IP PROFINET SensoWeb	✓ ✓			, / /
Service Port	▼ ▼ 			✓
	•		_	Y
Job/Detectors	2.5	Γ	0	255
Number of jobs (max.)	25		8	255
Number of detectors per job (max.)	25.	5	32	255
Calibration		,		
Scaling Perspective	✓		✓ -	✓ ✓
Point-pair list Calibration plate (robot)	-	√	_	- -
Hand-eye Base-eye calibration (robot)	-	✓		_
Preprocessing				
Preprocessing filter	✓		_	√
Multiple image capture Shutter variation	✓		-	√
Freeform search area	✓			✓
Position tracking				
Contour comparison (translation, rotation 360°)	✓			✓
Pattern matching (translation, rotation 360°)	✓		-	✓
Edge detection (translation, rotation)	✓		-	✓
Object detection				
Contour Multiple detection	✓		✓ -	✓ ✓
Pattern comparison Multiple detection	✓		✓ -	✓ ✓
Grey level Contrast Brightness	✓			✓
Calliper	✓			✓
BLOB	✓		-	✓
3D contour	-	✓	-	-
Identification				
Barcodes Datacode	✓			_
Barcode Advanced Datacode Advanced	✓		_	
Clear text (OCR)	✓		_	
Robotics functions				
Result offset image 2D 3D	-	✓	- - -	- - -
Checking space around gripper	-	✓		-
Color detectors V10C / V20C / V50C				
Color field Color value Color list	√ √	′ ✓	√ - -	✓ ✓ ✓
Color distance Binarisation	√	•	- -	V V
Result processing			,	
Result processing - Text Math	✓	,	-1-	- 🗸



	VISOR® R	obotic	٧	ISOR® Code Read	ler	
	Robotics, presence measurement,		Readin	Reading of barcodes, 2D codes, text		
	Advanced	Professional	Standard	Advanced	Professional	
Resolution						
V10 (800 × 600): Mono Color	✓	-		✓ -		
Images per second: Mono Color	75	-		75 -		
V20 (1440 x 1080): Mono Color	√	.0		√ −		
Number of images per second: Mono Color	40 2	±0 ✓		40 -		
V50 (2560 x 1936): Mono Color Images per second: Mono Color	-	22 8	_		-	
Lighting	-		e, red1, infrared ¹	22	1-	
Multishot (Mono)	_	WITT	c, rear, minarea	_		
Target laser	✓		only V20		/	
Lenses			, , , ,			
V10 wide medium narrow c-mount	√ √ √ √	-	√ √ √ −	√ √	√ √	
V20 wide medium narrow c-mount	✓ ✓ ✓	∕ ✓	✓ ✓ ✓ −		v v	
V50 wide medium narrow c-mount	-	- - -	_		- ✓	
Interfaces		Ethernet/E	EtherNet/IP/PROFIN			
Inputs outputs selectable	2 2	6	2 2 4	2	2 6	
Encoder input	✓		-		/	
Ethernet EtherNet/IP PROFINET SensoWeb	✓ ✓ ∨	∕ √		∀ ∀ ∀ ∀		
Service Port	✓		-		/	
Job/Detectors						
Number of jobs (max.)	255		8	2	55	
Number of detectors per job (max.)	255		2	2	55	
Calibration						
Scaling Perspective	✓ v			-		
Point-pair list Calibration plate (robot)	✓ ∨			-		
Hand-eye Base-eye calibration (robot)	-	✓		_		
Preprocessing						
Preprocessing filter	✓		-	√	√	
Multiple image capture Shutter variation	√		-	✓	√	
Freeform search area	✓		_	_	✓	
Position tracking	√				√	
Contour comparison (translation, rotation 360°) Pattern matching (translation, rotation 360°)	→		-	-	∨ ✓	
Edge detection (translation, rotation)	▼			-	*	
Object detection	·					
Contour Multiple detection	✓ ∨	/		-1-		
Pattern comparison Multiple detection	✓ ∨		_	-	V V	
Grey level Contrast Brightness	√			-	✓ ·	
Calliper	✓			_		
BLOB	√			-		
3D contour	-	✓		-		
Identification						
Barcodes Datacode	-	✓ ✓		✓		
Barcode Advanced Datacode Advanced	-	√ √	-		/	
Clear text (OCR)	-	√ √	-	-	✓	
Robotics functions						
Result offset image 2D 3D	✓ ✓ ✓		- - -			
Checking space around gripper	✓ _		-			
Color detectors V10C / V20C / V50C						
Color field Color value Color list	√ √			- - -		
Color distance Binarisation	✓ v			- -		
Result processing						
Result processing - Text Math	- ✓	√ √	- -	✓	-	

VISOR® vision sensor

Detectors and application examples

Identification			
Barcode	Reading and quality assessment of most barcode types, such as EAN, UPC, RSS, 2/5 Interleaved, 2/5 Industrial, Code 32, Code 39, Code 93, Code 128, GS1, Pharmacode, Codabar.	Agreemented for Kinder unmakingle Verschreibungspflichtig - Zul-Nr. PZN 4680.270	-
Data code	Reading and quality assessment of 2D codes, such as ECC200, QR code, ECC200 (GS1), QR code (GS1), PDF 417. High-performance decoder algorithm for directly marked, low-contrast and damaged codes.		-
A OCR	Optical character reading of printed, laser-etched or dot- peened characters. High reading rate with difficult charac- ters or fluctuating marking quality through use of neural networks. Easy to use. Fast segmentation mode for high reading rates.	PZN -6.82219	-
Result processing: Text	Comparison of character strings; formatting, adding and cutting of character srings; sorting, simple calculations. Output of a digital (good/bad) result.	1 379624 = 9 780201 379624 = 9 7	
Object detection			
Pattern matching	Object search based on pattern matching: once a pattern has been taught, consecutive images are then scanned for the same pattern. The degree of similarity can be defined by switching thresholds. Free form function for teaching random shapes with random orientation.		-Cup
Contour	Object search based on contour comparison: once a contour has been taught, images are then scanned for the same contour. The degree of similarity can be defined by switching thresholds. Function for teaching random shapes. Orientation and scaling variations are configurable.		
3D Contour	3D localisation of individual or multiple objects. Inclination and height offset are precisely detected.	SCHOOL STATE OF THE STATE OF TH	
Brightness	Contrast analysis in search zone. Definition of result output via switching threshold.	SCNSCHART IN A US SHIPS AND THE ROLL AND IN A US SHIPS AND ROLL OF SHIPS OF SHIPS AND ROLL OF SHIPS OF SHIPS OF SHIPS AND ROLL OF SHIPS OF	



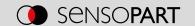
Object detection (co	ontinued)		
Brightness	Brightness analysis in search zone. Definition of result output via switching threshold.		
Grey threshold	Analysis of grey threshold in search zone. Definition of result output via switching threshold.		
Calliper	Measurement of the distance between edges. Diverse detection options. Measurement of minimum, maximum or averaged distance values. Innovative visualisation of detected edges. Definition of measurement sensitivity by dividing the measurement field into search beams.		
BLOB	Counting and evaluation of objects: Analysis and sorting of objects based on user-defined criteria (area, height, width, circumference, position face up/face down and more).		• • • •
Result processing:	Offset of numerical results; calculation of distances and angles; comparison of results; output of a digital (good/bad) result.	0 0	660
Color detection			
Color value	Output of color values via interfaces, setting options for color space: RGB, HSV, LAB.		-
Color	Color evaluation via list: find a color from a list of taught colors, evaluation of colors according to color deviation (delta e) in the color spaces RGB, HSV and LAB.		
C olor area	Color evaluation via area: evaluation of interrelated color area according to size and color. Innovative configuration via histogram for color spaces RGB, HSV and LAB.	· · · · · · · · · · · · · · · · · · ·	\$ 45° 45° 4

VISOR® vision sensor

Detectors and application examples

Position tracking High-performance edge finder for position tracking. Combination of different search strategies possible. Innovative Edge visualisation of edges found. Definition of measurement detection sensitivity by dividing the measurement field into search beams. Object search based on pattern matching: once a pattern has been taught, consecutive images are then scanned for Pattern the same pattern. The degree of similarity can be defined matching by switching thresholds. Free form function for teaching random shapes. Detection of rotated patterns. Object search based on contour comparison: once a contour has been taught, images are scanned for the same Contour contour. The degree of similarity can be defined by switching thresholds. Free form function for teaching random shapes. Orientation and scaling variations are configurable. Functions & preprocessing filters Object search based on pattern matching: once a pattern Pattern matching has been taught, consecutive images are then scanned for the same pattern. The degree of similarity can be defined by switching thresholds. Free form function for teaching random shapes. Large number of preprocessing filters to improve the pic-Filter ture before actual image processing. Definition of any color as software color filter to enable 12345678 Color filters 12345678 OCR on multi-colored backgrounds or the highlighting of 12345678 12345678 edges during object detection tasks (e.g. for parts on colored conveyor belts) 12345678 12345678


Interfaces and tools

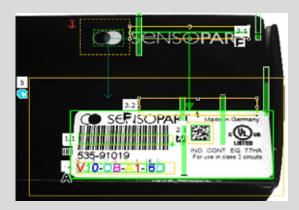


Interfaces	
SensoWeb	Visualisation of images and results. Easy connection to system visualisation by web browser.
PROFI [®] NÉTÉ	Industrial Ethernet in compliance with PROFINET standard (Conformance Class B) through integrated Ethernet interface.VISOR® control options via PROFINET commands.
EtherNet/IP	Industrial Ethernet in compliance with EtherNet/IP standard through integrated Ethernet interface.VISOR® control options via EtherNet/IP commands.
Ethernet TCP/IP	Ethernet interface with user-configurable protocol.VISOR® control options via TCP/IP commands.
Calibration	
Calibration (scaling/ perspective)	Output of results in customised units (mm, cm, inch). Effects of perspective corrected according to the calibration method.
Robotic calibration	Output of results in customised units (mm, cm, m, inch) in a world coordinates system. A number of different methods are available for high flexibility.

VISOR® Allround

Advanced allround vision sensor for complex inspection tasks.






VISOR® Allround — Object detection in color plus identification united in one device. The VISOR® Allround is a real multi-talent among vision sensors. In the allround version, the device combines the functions of the object sensor (i.a. calibration, pattern matching, contour, calliper, BLOB) with the powerful tools of the code reader (barcode, datamatrix and optical character recognition).

HIGHLIGHTS OF VISOR® ALLROUND

- All evaluations ("Detectors") of VISOR® Object and VISOR® Code Reader united in one device
- Highly accurate evaluation via 5 megapixel chip
- Powerful color detection of version with color chip
- EtherNet/IP PROFINET (conformance class B), EtherNet (TCP/IP) supported
- Multishot function reveals minimal height differences and suppresses printed markings
- Calibration function for measurement tasks and robotics applications



Raised or recessed object details — such as embossed digits and characters on a credit card — are difficult to detect with standard image processing methods. A remedy for this problem was found in the new Multishot function of VISOR® vision sensor range of SensoPart.



VISOR® Allround – Object detection in colour plus identification united in one device.

The VISOR® Allround is the latest member in the VISOR® family and a real multi-talent among vision sensors. In the new allround version, the device unites the functions of the object sensor (i.a. calibration, pattern matching, contour, calliper, BLOB) with the powerful tools of the code reader (bar code, datamatrix and optical character recognition). When feeding parts in correct alignment or positioning components, additional data matrix codes for example can now also be read. With a resolution of up to 5 megapixel even the smallest details are reliably detected and evaluated.

In addition to the monochrome version, the VISOR® Allround is also available as a colour version with up to 5 megapixel. Thus additional "Detectors" are available for colour evaluation. Even the subtlest nuances in shade can be reliably detected. The relevant object colours, for example, can be taught-in quite simply by push of a button or - thanks to the intuitive colour histogram - set graphically for each channel in the colour space. The authorised colour tolerances can be defined by the user.

VISOR® Allround – Product Overview				
	Product variant	Resolution	Focal Length	Integrated illumination
V50x-ALL-P3-C-2	Professional	2560 x 1936 mono/color	C-Mount	None
V20x-ALL-A3-xxx			Wide	White, red ¹ or infrared ¹ LEDs
V20x-ALL-A3-xxx	-A3-xxx Advanced 1440 x 1080 mono/color	Medium	White, red ¹ or infrared ¹ LEDs	
V20x-ALL-A3-xxx	Advanced	1	Narrow	White, red ¹ or infrared ¹ LEDs
V20x-ALL-A3-C-2			C-Mount	None
V20x-ALL-P3-xxx			Wide	White, red ¹ or infrared ¹ LEDs
V20x-ALL-P3-xxx	Professional	1440 × 1080 mono/color	Medium	White, red ¹ or infrared ¹ LEDs
V20x-ALL-P3-xxx	Froiessional	1440 x 1080 mono/color	Narrow	White, red ¹ or infrared ¹ LEDs
V20x-ALL-P3-C-2			C-Mount	None
V10x-ALL-A3-xxx			Wide	White, red ¹ or infrared ¹ LEDs
V10x-ALL-A3-xxx	Advanced 800 x 600 mono/color	800 × 600 mana/calar	Medium	White, red ¹ or infrared ¹ LEDs
V10x-ALL-A3-xxx		Narrow	White, red ¹ or infrared ¹ LEDs	
V10x-ALL-A3-C-2			C-Mount	None

¹ only with monochrome version

VISOR® Allround

System description

VISOR® Allround – Object detection in color plus identification combined in one device

The VISOR® Allround leaves nothing to be desired. The VISOR® Allround combines the functions of the object sensor (i.a. calibration, pattern matching, contour, calliper, BLOB) with the powerful tools of the code reader (barcode, datamatrix and optical character recognition). When feeding parts in correct alignment or positioning components, additional data matrix codes for example can now also be read. With a resolution of up to 5 megapixel even the smallest details are reliably detected and evaluated.

Special image filters for image pre-processing can be used, e.g. to highlight edges or to suppress distracting details.

Communication interfaces

In addition to EtherNet/IP and TCP/IP, the VISOR® vision sensors also support the fieldbus standard Profinet IO and thus "understand" the most common communication standards of Industrial Ethernet. Thanks to freely available PLC function blocks for Siemens S7, Codesys and Allen Bradley, the VISOR® can also be easily and flexibly connected to PLC environments. The new VISOR® Allround is thus one of the most powerful vision sensors in the market.

Raised or recessed object details – such as embossed digits and characters on a credit card – are difficult to detect with standard image processing methods. Even use of lateral lighting generally results in poorly identifiable contours due to overexposure and shadows. The solution comes in the shape of SensoPart's VISOR® vision sensor series with the new Multishot function. Contours now stand out clearly so that raised or recessed letters and digits can be easily read, e.g. using the vision sensor's OCR function. Other application examples for VISOR® Multishot include the reading of data matrix codes moulded directly into plastic surfaces, detection of damage such as dents or scratches, or the recognition of raised adhesive beads on the same colored background.


Product variants VISOR® Allround

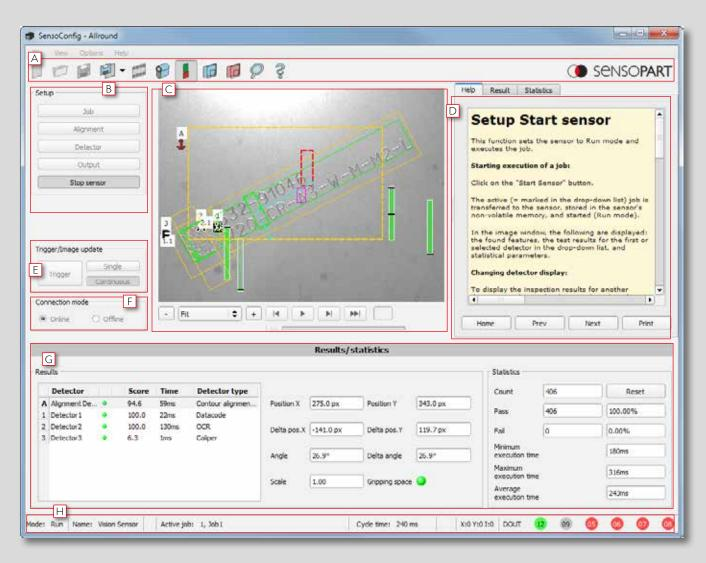
VISOR® Allround
Presence, completeness, measurement,
position check, color, reading of barcodes, data codes, text, multi-shot

position check, color, reading of barcodes, da	nta codes, text, mult	i-shot	
	Advanced	Professional	
Resolution	, tavalleed		
V10 (800 × 600): Mono Color	✓	_	
Images per second: Mono Color	75 50	_	
V20 (1440 × 1080): Mono Color		√	
Number of images per second: Mono Color		20	
V50 (2560 × 1936): Mono Color	_	√ √	
Images per second: Mono Color	_	22 8	
Lighting	white r	ed ¹ , infrared ¹	
Multishot (Mono)		✓	
Target laser		✓	
Lenses			
V10 wide medium narrow c-mount	√ √ √ √	_	
V20 wide medium narrow c-mount	✓ ✓ ✓ ✓ ✓ ✓	´ √ √	
V50 wide medium narrow c-mount	_	- - - -	
Interfaces	Ethernet/EtherN	Net/IP/PROFINET	
Inputs outputs selectable	21	2 6	
Encoder input		✓	
Ethernet EtherNet/IP PROFINET SensoWeb	√ √	´ √ √	
Service Port	'	✓ ·	
Job/Detectors			
Number of jobs (max.)	2	55	
Number of detectors per job (max.)	2	55	
Calibration			
Scaling Perspective	✓	🗸	
Point-pair list Calibration plate (robot)	-	✓	
Hand-eye Base-eye calibration (robot)	-	✓	
Preprocessing			
Preprocessing filter		✓	
Multiple image capture Shutter variation		✓	
Freeform search area		✓	
Position tracking Contour comparison (translation, rotation		√	
360°)			
Pattern matching (translation, rotation 360°)		√ √	
Edge detection (translation, rotation)		Y	
Object detection		√	
Contour Multiple detection		√	
Pattern comparison Multiple detection		v ✓	
Grey level Contrast Brightness Calliper		v ✓	
BLOB		√	
3D contour		v ✓	
Identification	_	<u>'</u>	
Barcodes Datacode		√	
Barcode Advanced Datacode Advanced		<i>,</i> ✓	
Clear text (OCR)	· · · · · · · · · · · · · · · · · · ·		
Robotics functions			
Result offset image 2D 3D			
Checking space around gripper	-	✓	
Color detectors V10C / V20C / V50C			
Color field Color value Color list	√	√ √	
Color distance Binarisation		✓	
Result processing			
Result processing - Text Math	✓	🗸	

¹ not with color hardware V10C/V20C

² only color hardware






Overview of the user interface

- A Menu bar: rapid access to the most important functions.
- B Setup navigation: dependable user guidance through the configuration process.
- [C] Image window: live picture of the object with graphic display of inspection area and results.
- D Context help: precise information on every work step.
- Trigger function: triggered operation or free-running, single picture or serial switching.
- F Online/offline operation: operating with sensor connected or simulation with stored pictures.
- G Result window: Overview of all results.
- H Status line: current information on active job and on state of outputs.

VISOR® Object

Detects the right part in the wrong place and vice versa.





The one with a BLOB: With the BLOB detector (Binary Large Object), the VISOR® detects even small differences between objects, counts parts or detects whether a part is face up or face down.



The same or not the same?
The VISOR® detects even the smallest of color nuances more reliably than the human eye. This allows, for example, the detection of color deviations or the sorting of parts by color.

HIGHLIGHTS OF VISOR® OBJECT

- Detectors for presence and completeness checks, position control and simple measurement tasks
- Precise position determination: x/y-position and orientation
- Easy to use calibration for measuring tasks. Conversion into mm and correction of distortion and perspective
- Improved object detection through additional color information
- Extensive logic and calculation functions allow the complete evaluation directly on the sensor
- Flexible definition of output data
- EtherNet/IP PROFINET (conformance class B), EtherNet (TCP/IP) supported
- · Comprehensive possibilities for archiving images and data



Objects that sometimes appear in unexpected positions and have complex shapes and details – classic switching sensors would be completely overwhelmed by such detection tasks. Not the VISOR® Object from SensoPart: it always maintains its overview, detecting defective parts, parts in the wrong position, wrong orientation, wrong sequence or a combination of them all – in an instant. The comprehensive calibration functions range from a simple scaling factor to the correction of image and lens distortions at a mouse click. With its highly precise position and orientation detection, our VISOR® Object is one of the best in its class.

Seven detectors plus position detection

An expansive range of detectors is available for inspection tasks and evaluations: pattern matching, contour detection, calliper, BLOB, brightness, grey threshold and contrast detection. Position tracking offers reliable detection of those features that do not repeatedly appear in the original position taught. All evaluations take place relative to the current part position and orientation, without them having to be defined for every possible position of an individual feature. The color version features detectors for color detection, enabling VISOR® to also distinguish between the finest nuances in shade. This powerful tool allows you to solve even demanding applications confidently!

VISOR® Object – Product overview					
	Product variant	Resolution	Focal Length	Integrated illumination	
V50x-OB-A3-xxx	Advanced	2560 x 1936 mono/color	C-Mount	None	
V20x-OB-A3-xxx			Wide	White, red¹ or infrared¹ LEDs	
V20x-OB-A3-xxx	Advanced 1440 × 1080 mono/color	Medium	White, red¹ or infrared¹ LEDs		
V20x-OB-A3-xxx	Advanced		Narrow	White, red¹ or infrared¹ LEDs	
V20x-OB-A3-C-2			C-Mount	None	
V10x-OB-S3-xxx	Standard		Wide	White, red¹ or infrared¹ LEDs	
V10x-OB-S3-xxx		800 x 600 mono/color	Medium	White, red ¹ or infrared ¹ LEDs	
V10x-OB-S3-xxx			Narrow	White, red¹ or infrared¹ LEDs	
V10x-OB-A3-xxx			Wide	White, red¹ or infrared¹ LEDs	
V10x-OB-A3-xxx	Advanced 800 x 600 mono/color	000 (00 ()	Medium	White, red¹ or infrared¹ LEDs	
V10x-OB-A3-xxx		800 x 600 mono/color	Narrow	White, red¹ or infrared¹ LEDs	
V10x-OB-A3-C-2			C-Mount	None	

¹ Only with monochrome version

VISOR® Object

System description

The VISOR® Object from SensoPart not only impresses with its excellent performance data, but also with its sophisticated operating concept: even the definition of complex inspection tasks is achieved rapidly and without complication thanks to its comfortable and easily understood user interface — even without detailed image-processing knowledge. You define and test your inspection tasks ("job") and desired evaluations ("detectors") in a few intuitive setup steps.

The effect of every setting is immediately visible in the image. Comprehensive logic functions allow the direct assignment of more complex inspection results to one of six digital result outputs. Time-based control of signal output is also possible via the integrated encoder function. The integrated image recorder, with which you can carry out fault analyses and simulations, is also very helpful.

Everything in view with the Viewer: after completing configuration, the vision sensor works in your production plant autonomously, i.e. without a PC connection. Of course, data can be called up at any time during running operation: our own Viewer software "SensoView" with hierarchical user rights (reliably preventing unintentional changes to the configuration) is

available for this. "SensoWeb" enables a simple integration into the plant visualisation via web browser. Professional image processing can be this simple and comfortable!


Product variants VISOR® Object

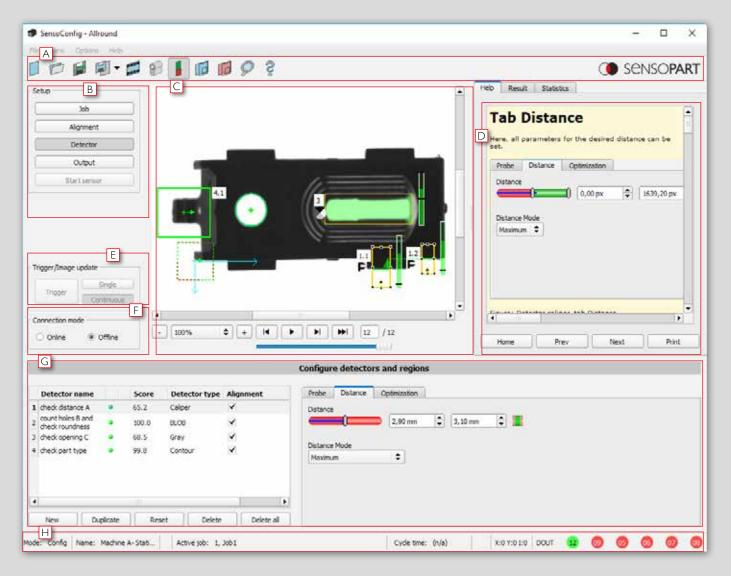
VISOR® Object
Presence, completeness, measurement, position check, color

Presence, completeness, measurement, p	osition check, cold	or
	Standard	Advanced
Resolution	otandar c	, tavaneea
V10 (800 × 600): Mono Color		√
Images per second: Mono Color		50
·	/3	√
V20 (1440 × 1080): Mono Color	-	
Number of images per second: Mono Color	_	40 20
V50 (2560 x 1936): Mono Color	_	✓
Images per second: Mono Color	-	22 8
Lighting		
Multishot (Mono)		-
Target laser	-	✓
Lenses		
V10 wide medium narrow c-mount	√ √ √ −	√ √ √ √
V20 wide medium narrow c-mount	- - - -	√ √ √ √
V50 wide medium narrow c-mount	- - - -	- - - ✓
Interfaces	Ethernet/EtherNe	et/IP/PROFINET
Inputs outputs selectable	2 2 4	2 2 6
Encoder input	-	✓
Ethernet EtherNet/IP PROFINET SensoWeb	√ √	′ √ √
Service Port	-	· · ·
Job/Detectors		
Number of jobs (max.)	8	255
Number of detectors per job (max.)	32	255
Calibration	32	200
Scaling Perspective	√ -	√ √
Point-pair list Calibration plate (robot)	· -	- -
	_	-1-
Hand-eye Base-eye calibration (robot)		_
Preprocessing		√
Preprocessing filter	_	∨ ✓
Multiple image capture Shutter variation	-	√
Freeform search area		✓
Position tracking Contour comparison (translation, rotation		
360°)		✓
Pattern matching (translation, rotation 360°)	-	✓
Edge detection (translation, rotation)	-	✓
Object detection		
Contour Multiple detection	√ -	✓ ✓
Pattern comparison Multiple detection	√ -	√ √
Grey level Contrast Brightness		√
Calliper		√
BLOB	_	✓
3D contour	_	_
Identification		
Barcodes Datacode		_
Barcode Advanced Datacode Advanced		_
Clear text (OCR)		
Robotics functions		
Result offset image 2D 3D	- - -	- - -
Checking space around gripper		-
Color detectors V10C / V20C / V50C		
Color field Color value Color list	✓ - -	✓ ✓ ✓
Color distance Binarisation	- -	✓ ✓
Result processing		
Result processing - Text Math	- -	- ✓

¹ not with color hardware V10C/V20C

² only color hardware





Overview of the user interface

- A Menu bar: rapid access to the most important functions.
- B Setup navigation: dependable user guidance through the configuration process.
- [C] Image window: live picture of the object with graphic display of inspection area and results.
- D Context help: precise information on every work step.
- Trigger function: triggered operation or free-running, single picture or serial switching.
- **Online/offline operation:** operating with sensor connected or simulation with stored pictures.
- G Configuration window: input of parameters for every navigation step.
- H Status line: current information on active job and on state of outputs.

VISOR® Robotic

An eye on everything – the vision sensor for robotics applications





The VISOR® Robotic detects the position of the component in a load carrier and transmits the gripping position directly to the robot.



The VISOR® Robotic determines the exact position of the sensor housing. Offset data is used to correct the robot's trajectory.

HIGHLIGHTS OF VISOR® ROBOTIC

- Compact and lightweight housing for moving or stationary applications
- Calibration methods tailored to the application
- 2D or 3D localisation in robot coordinates
- Simplified setup through 3D gripper point transformation
- Less robot programming when images are captured in diverse positions
- Different hardware versions up to 5 megapixel chip



Material feed

Feeding systems in a production line are becoming increasingly versatile – in addition to universal load carriers, components can be supplied with utmost flexibility using hopper feeders. Thanks to the VISOR® Robotic, components can be reliably located and gripped with both feed options. When loose components are supplied, the sensor not only checks their position but also inspects the free space around the gripper. The VISOR® determines both sets of information and sends them to the robot controller via one of the integrated and standardised process interfaces. The process is managed on the basis of this information – the object is gripped or the feeder is triggered.

The application can also be flexibly adapted to individual goods carriers without the need for a costly centring device. The VISOR® detects the position and the fill level of the carrier and transmits this information to the robot. If the camera is mounted in a stationary manner, this is cycle time-neutral.

Processing of components

What happens after components have been reliably collected by the gripper? The VISOR® Robotic also supplies important information for the next work steps, and demonstrates its skills in robot-controlled applications, such as the placing of screws, the mounting of clips or the application of glue. The detection of component positions is carried out effortlessly; this allows the correction of any offset and increases the quality of production. Knowledge of the exact position of a component ensures, for example, the precise insertion of a windscreen. Mechanical effort is reduced, and the production line becomes even more flexible. The VISOR® Robotic concept enables direct communication between the VISOR® and the robot, an additional instance is no longer necessary for many applications.

VISOR® Robotic – product overview				
	Product variants	Resolution	Focal length	Integrated lighting
V50x-RO-P3-C-2	Professional	2560 x 1936 mono/color	C-Mount	None
V20x-RO-A3-xxx			wide	White, red¹ or infrared¹ LEDs
V20x-RO-A3-xxx	Advanced		medium	White, red ¹ or infrared ¹ LEDs
V20x-RO-A3-xxx	Advanced		narrow	White, red ¹ or infrared ¹ LEDs
V20x-RO-A3-C-2		1440 × 1080 mono/color	C-Mount	None
V20x-RO-P3-xxx		1440 X 1000 HIGHO/COIOI	wide	White, red ¹ or infrared ¹ LEDs
V20x-RO-P3-xxx	Professional		medium	White, red ¹ or infrared ¹ LEDs
V20x-RO-P3-xxx	Froiessional		narrow	White, red¹ or infrared¹ LEDs
V20x-RO-P3-C-2			C-Mount	None
V10-RO-A3-xxx			wide	White, red ¹ or infrared ¹ LEDs
V10-RO-A3-xxx	Advanced	800 × 600 mono	medium	White, red ¹ or infrared ¹ LEDs
V10-RO-A3-xxx	Advanced	800 X 600 MONO	narrow	White, red ¹ or infrared ¹ LEDs
V10-RO-A3-C-2			C-Mount	None

¹ Only with monochrome version

VISOR® Robotic

System description

A diverse specialist

Expectations of today's robotics solutions are steadily rising in the context of Industry 4.0, paired with a simultaneous desire for greater ease-of-use. And this is precisely where the VISOR® Robotic demonstrates its outstanding ability. Available in several versions, it offers the perfect solution for a variety of automation tasks. Designed with integrated and standardised interfaces, VISOR® Robotic can be easily incorporated in existing installations and systems, and thanks to different calibration methods and flexible data structures, it is also suited to a diverse range of procedures.

Product variants VISOR® Robotic

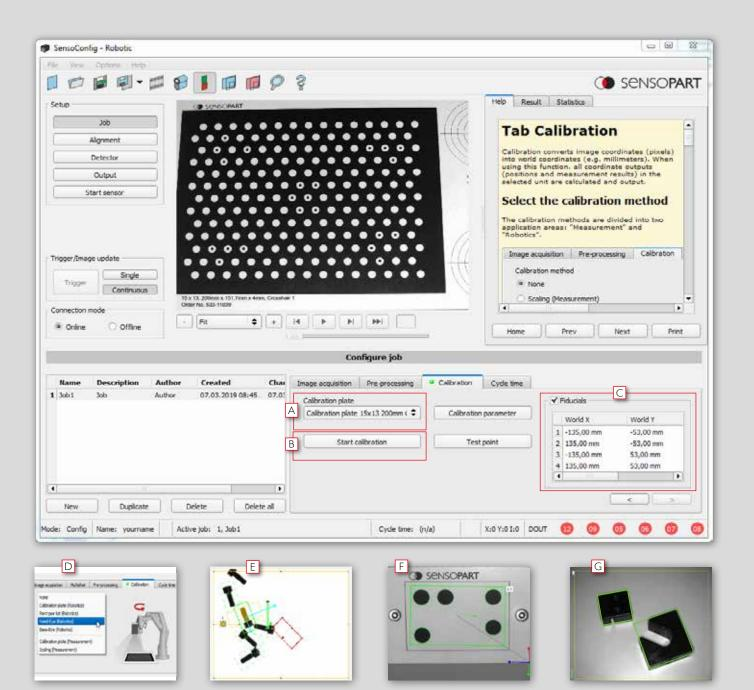
VISOR® Robotic
Robotics, presence, completeness,
measurement, positioning

measurement, positioning	Advanced	Professional
Resolution	Advanced	TTOTESSIONAL
V10 (800 × 600): Mono Color	✓	_
Images per second: Mono Color	75	_
V20 (1440 × 1080): Mono Color		/
Number of images per second: Mono Color	40	20
V50 (2560 x 1936): Mono Color	_	√ √
Images per second: Mono Color	_	22 8
Lighting	white re	ed1, infrared ¹
Multishot (Mono)	-	-
Target laser	,	/
Lenses		
V10 wide medium narrow c-mount	✓ ✓ ✓ ✓	_
V20 wide medium narrow c-mount	✓ ✓ ✓	
V50 wide medium narrow c-mount	✓ ✓ -	- - - -
Interfaces	Ethernet/Ether	Net/IP/PROFINET
Inputs outputs selectable	۷ .	2 6
Encoder input	•	
Ethernet EtherNet/IP PROFINET SensoWeb		
Service Port	`	/
Job/Detectors	2	
Number of jobs (max.)		55
Number of detectors per job (max.)	2.	55
Calibration		_
Scaling Perspective		√
Point-pair list Calibration plate (robot)	✓	 ✓
Hand-eye Base-eye calibration (robot)	-	✓
Preprocessing		
Preprocessing filter		
Multiple image capture Shutter variation		
Freeform search area	,	
Position tracking		
Contour comparison (translation, rotation 360°)		
Pattern matching (translation, rotation 360°)	•	
Edge detection (translation, rotation)	•	
Object detection		
Contour Multiple detection	✓	✓
Pattern comparison Multiple detection	✓	✓
Grey level Contrast Brightness	,	
Calliper	,	
BLOB	•	
3D contour	-	✓
Identification		
Barcodes Datacode	-	√ √
Barcode Advanced Datacode Advanced	-	√ √
Clear text (OCR)	-	√ √
Robotics functions		
Result offset image 2D 3D	√ -	∀ √
Checking space around gripper		/
Color detectors V10C / V20C / V50C		
Color field Color value Color list	√ -	✓ ✓
Color distance Binarisation		· ✓
Result processing		
Result processing - Text Math	- ✓	√ √
. 5		

¹ not with color hardware V10C/V20C

² only color hardware





Guide to user interface

- A Select calibration plate: choice of four different sizes.
- B Start calibration: VISOR® is calibrated in just one click.
- Fiducials: image coordinates mapped to robot coordinates at four points.
- Calibration method: a calibration method tailored to the application can be chosen in a clear selection list.
- **Gripping space check:** a freely accessible object is always output if available.
- **Result offset:** define the result point, and therefore the position that the robot moves to on the component, yourself.
- Blob detector: localise components regardless of their shape and size. No need to teach a reference.

VISOR® Code Reader

Reads whatever is printed, dot-peened and lasered.



The VISOR® Code Reader from SensoPart easily reads barcodes of numerous types as well as printed and directly marked data matrix codes according to the ECC200 standard, regardless of the carrier materials (metal, plastic, paper, glass). The sensor even easily deciphers skewed or distorted codes, or those on to convex, reflective or transparent surfaces.

Built-in early warning system: the VISOR® Code Reader evaluates the quality of your printed and directly marked data matrix codes on the basis of standardised quality parameters according to ISO and AIM standards.

The VISOR® Code Reader Standard offers suitable tools for easily readable barcodes and data matrix codes (e.g. printed). The Advanced or Professional versions provide high-performance reading algorithms for difficult codes (e.g. directly marked).

HIGHLIGHTS OF VISOR® CODE READER

- Reliably reads barcodes as well as printed and directly marked data matrix codes, and even several codes simultaneously and mixed 1D/2D codes
- Supplementary object detection for characteristics other than codes
- Evaluation of quality parameters according to ISO/IEC 15415 and AIM DPM 2006
- Flexible definition of output data (header, trailer, net data)
- String comparison with message via the digital switching output
- Support of EtherNet/IP and DHCP, PROFINET
- · Comprehensive options for archiving images and data
- Reading of optical characters with OCR









Code on shiny metallic surface



Dot-peened code with external lighting



A lot of information in a small space: up to 2,334 ASCII symbols (7 bit) or 3,116 digits can be coded with an ECC-200 data matrix code.

	Product variants	Resolution	Field of view	Integrated lighting
50-CR-A3-xxx	Advanced	2560 x 1936 mono	C-Mount	None
50-CR-P3-xxx	Professional	2560 x 1936 mono	C-Mount	None
20-CR-S3-xxx			wide	White, red or infrared LED:
20-CR-S3-xxx	Standard	1440 × 1080	medium	White, red or infrared LED
20-CR-S3-xxx			narrow	White, red or infrared LED
0-CR-A3-xxx			wide	White, red or infrared LED
20-CR-A3-xxx	A 1	4440 4000	medium	White, red or infrared LED
20-CR-A3-xxx	Advanced	1440 × 1080	narrow	White, red or infrared LED
20-CR-A3-C-2			C-Mount	None
20-CR-P3-xxx		1440 × 1080	wide	White, red or infrared LED
20-CR-P3-xxx	Professional		medium	White, red or infrared LED
20-CR-P3-xxx	Professional		narrow	White, red or infrared LED
20-CR-P3-C-2			C-Mount	None
10-CR-S3-xxx			wide	White, red or infrared LED
10-CR-S3-xxx	Standard	800 × 600	medium	White, red or infrared LED
10-CR-S3-xxx			narrow	White, red or infrared LED
10-CR-A3-xxx			wide	White, red or infrared LED
10-CR-A3-xxx	Advanced	800 × 600	medium	White, red or infrared LED
10-CR-A3-xxx	Advanced	000 X 000	narrow	White, red or infrared LED
10-CR-A3-C-2			C-Mount	None
10-CR-P3-xxx			wide	White, red or infrared LED
0-CR-P3-xxx	Professional	800 × 600	medium	White, red or infrared LED
10-CR-P3-xxx	Froiessional	000 X 000	narrow	White, red or infrared LED
10-CR-P3-C-2			C-Mount	None

The VISOR® Code Reader

System description

With its integrated object detection, the VISOR® Code Reader is unique in its price segment. The compact sensor reads conventional 1D barcodes, 2D data matrix codes and now also optical characters (OCR). It also has four detectors for object detection (pattern comparison, brightness, grey level and contrast), with which other object features – for example, stamps or logos – can be evaluated in a single reading pass. Codes and object features are even reliably detected with deviations from the taught-in position – using position tracking (optionally activated).

A special image filter with expanded setting options guarantees excellent reading performance even under difficult reading conditions. The test results can largely be evaluated within the sensor itself – with the option of string comparison or regular printouts – so, in many cases it eliminates the connection requirement to PLC or PC. If, however, this proves necessary, it can be easily and flexibly connected using freely available PLC function blocks for Siemens S7, Codesys and Allen Bradley.

With integrated quality parameters complying with ISO and AIM standards, the VISOR® Code Reader also permits the informative evaluation of printed and direct marked 1D and 2D codes. Integrated red, infrared or white light variants provide maximum functional reliability through optimum code illumination.


In addition, the robust, compact and industry-oriented housings guarantee reliability even where space is restricted. Integrated 6 mm or 12 mm optics or C-mount devices also save effort and costs through their optimum adaptation to the most varied of code sizes and operating distances. The V20 variants also offer a resolution of 5 megapixels for particularly small codes or large search areas.

Product variants VISOR® Code Reader

VISOR® Code Reader			
Reading of barcodes, 2D codes, text			
	Standard	Advanced	Professional
Resolution			
V10 (800 x 600): Mono Color		✓ -	
Images per second: Mono Color		75 –	
V20 (1440 × 1080): Mono Color		✓ -	
Number of images per second: Mono Color		40 -	
V50 (2560 x 1936): Mono Color	-	✓	-
Images per second: Mono Color	-	22	-
Lighting			
Multishot (Mono)		-	
Target laser	nur V20	v	/
Lenses			
V10 wide medium narrow c-mount	√ √ √ −	√ √	
V20 wide medium narrow c-mount	√ √ √ −		√ √
V50 wide medium narrow c-mount	-	- -	- 🗸
Interfaces	2 . 2		
Inputs outputs selectable	2 2 4	2 2	
Encoder input	-		/
Ethernet EtherNet/IP PROFINET SensoWeb		✓ ✓ ✓ ✓	
Service Port	-	٧	/
Job/Detectors	_		
Number of jobs (max.)	8	25	
Number of detectors per job (max.)	2	25	55
Calibration			
Scaling Perspective	-		
Point-pair list Calibration plate (robot)	-		
Hand-eye Base-eye calibration (robot)		_	
Preprocessing		✓	✓
Preprocessing filter	_	∨ ✓	√
Multiple image capture Shutter variation	_	V	∨
Freeform search area Position tracking	_	_	¥
Contour comparison (translation, rotation			
360°)	-	-	✓
Pattern matching (translation, rotation 360°)	-	-	√
Edge detection (translation, rotation)	-	-	✓
Object detection			
Contour Multiple detection		- -	
Pattern comparison Multiple detection	-	-	V V
Grey level Contrast Brightness	-	-	✓
Calliper		-	
BLOB	-		
3D contour		-	
Identification			
Barcodes Datacode	√		,
Barcode Advanced Datacode Advanced			
Clear text (OCR) Robotics functions	-		V
Result offset image 2D 3D	1.1		
Checking space around gripper		- - -	
Color detectors V10C / V20C / V50C			
Color field Color value Color list		- - -	
Color distance Binarisation		-1-	
Result processing			
Result processing - Text Math	-1-	✓	-
		·	

¹ not with color hardware V10C/V20C






Dot-peened code on rough substrate Code is made legible by powerful read-

ing algorithm. Presence of the nailed imprint in plain text can be checked using object detection.



Low-contrast code

Code is made legible through high tolerance — also towards weakly contrasting codes.



Optical character reading

Dot matrix printing can also be read with



Code with small "quiet zone"

Even codes with a small quiet zone or damaged finder pattern can be read.



Code reading on solar cells

Even extremely small codes (e.g. on silicon solar cells) or highly reflective codes (e.g. on thin-layer solar cells) can be read.



Printed codes on pharmaceutical packaging

ECC200 or bar codes (e.g. EAN 13) can be searched for simultaneously. In addition to code reading, the presence of optical characters can also be checked using object detection.

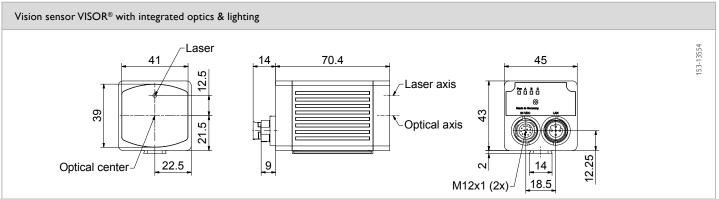
Special features of the VISOR® Code Reader

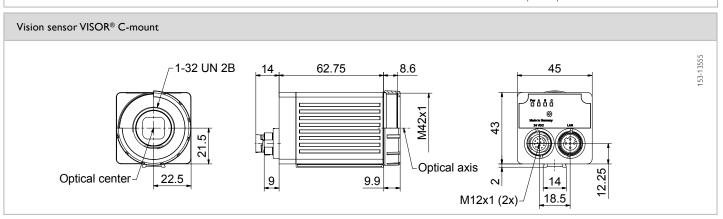
- Can be used for all common 2D codes (e.g. ECC 200 data matrix) and common 1D bar codes
- Optimum cost-effectiveness through combination of two functions in one device: code reading and object detection
- High operating dependability through reliable detection of even poorly readable codes under difficult ambient conditions
- Thanks to the function "Result Processing Text", the reading results can be emitted in virtually any format
- Flexible and simple connection to PC and PLC environments due to comprehensive possibilities for archiving pictures and read results, as well as freely available PLC function blocks for Siemens S7, Codesys and Allen Bradley
- Very high flexibility, e.g. also due to reading several similar or different codes in one reading pass
- Reading of optical characters with OCR based on neural networks, particularly suitable for point printing

Technical data

Number of pixels, chip size	VISOR®-V10: 800 (H) × 600 (V) VISOR®-V20: 1440 (H) × 1080 (V) VISOR®-V50:2560 (H) × 1936 (V)		
Technology	CMOS (mono / color)		
Integrated measuring lighting	8 LEDs (except C-mount)		
Integrated measurement distance	wide, medium, narrow, motorised focus		
Electrical data		Mechanical data	
Operating voltage +U _R	18 30 V DC ¹	Dimensions	$71 \times 45 \times 45$ mm (without connector)
Power consumption (without I/O)	≤ 300 mA	Enclosure rating	IP 67
Protection circuits	Reverse-polarity protection, U _B / short-circuit protection of all outputs	Material housing	Aluminium, plastic, die-cast, RoHS compliant
Rise-time delay	Approx. 13 s after Power on	Material, front screen	Plastic
Outputs	PNP / NPN (switchable)	Ambient temperature: operating	0 +50° C²
Max. output current (per output)	50 mA, 100 mA (pin 12)	Ambient temperature: Storage	-20 +60° C²
Inputs	PNP/NPN High > U _B -1 V, Low < 3 V	Weight	Approx. 200 g
Input resistance	> 20 kΩ	Plug Connections	Supply and I/O M12, 12-pin, Ethernet
Encoder input	40 kHz		M12, 4-pin
Interfaces	Ethernet (LAN), RS422, RS232, EtherNet/IP, PROFINET, SensoWeb	Vibration / shock resistance	EN 60947-5-2
Inputs / Outputs	2 inputs, 2 outputs, 6 selectable inputs/outputs	c(UL)us (F	

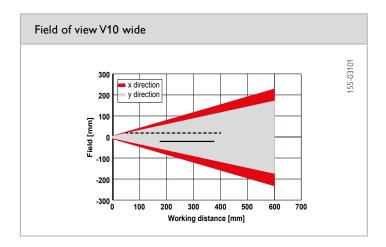
 $^{^{1}}$ Max, ripple < 5 $\rm V_{ss}$ $\,$ 2 80 % air humidity, non-condensing $\,$ 3 dependent on model

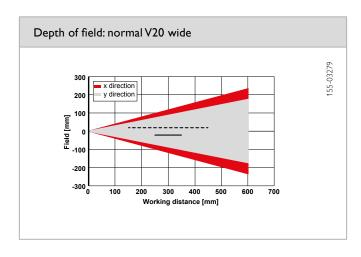


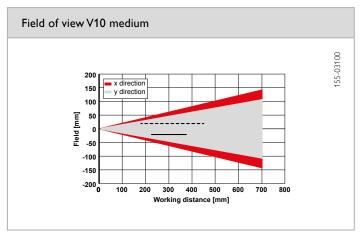


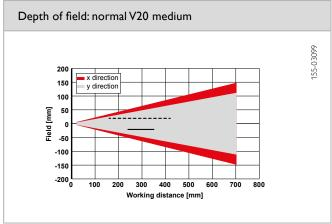
Fields of view and depths of field

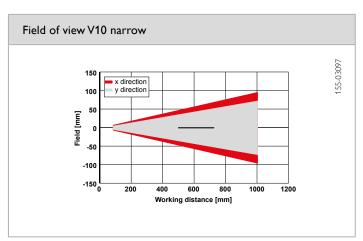


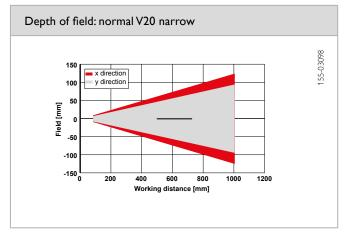












Increased depth of fieldNormal depth of field

Accessories

Brackets

Brackets for V10,V20,V50	DN 912 Mil (4x)	153-01181	Part number / Article number Description Suitable for	MG 3A / 543-11024 Mounting hinge with 3 axes and drilled hole for mounting rod Material: anodised aluminium V10 /V20
S. I.	ON 912 MG (In)	153-12553	Part number / Article number Description Suitable for	MG 3A-MST12 / 543-11034 Mounting hinge with 3 axes for fixing at mounting rods 12 mm Material: anodised aluminium V10 / V20

Accessories

Lenses





C-Mount protective casing for VI	SOR®		
	34 34 9 12 W	Part number / Article number Description Suitable for	LPTVxx-G37.5 / 651-01006 C-Mount IP 65 protective casing Flange 5 mm Maximum lens dimensions: diameter: 38 mm length: 33 mm V10 / V20/V50 C-Mount
	J- 49.5		LPTVxx-25.0 / 651-01007
	0 0 0 0 0 0 0 0 0 0 0 0 0 0 0 0 0 0 0	Part number / Article number Description Suitable for	C-Mount IP 65 protective casing Flange 5 mm Maximum lens dimensions: extension diameter: 38 mm length: 25 mm V10 /V20/V50 C-Mount
	THE SHARE SHARE	C-mount IP 65 protective casing LPTVxx-G37,5 / 651-01006 Protective tube extension 25.0 mm LPTVxx-G37.5 LPTVxx-25.0 / 651-0	
Protective casing and polarizer gl	asses		
Contract of the contract of th	55.8	Part number / Article number Description	LPCVxx / 651-01001 Removable protective casing for Vx0 with integrated lens/lighting
	90.5	Suitable for	V10 /V20
	44.6 , 2.94.4	Part number / Article number	LPC Vxx S1-5 / 651-01002
	24 5 0 0 0 0 0 0 0 0 0 0 0 0 0 0 0 0 0 0	Description	Replacement panels (glass) for LPCVxx, set of 5 pieces Material: coated glass
		Suitable for	LPCVxx
	44.6	Part number / Article number	LPFVxx S1 / 651-01003
	45.6	Description Size 148	Polarising filter panel for LPC Vxx (100 % coverage) Material: coated glass
		Suitable for	LPCVxx
		Part number / Article number	LPFVxx S2 / 651-01004
	44.6		Delevisione filterane and ferra
	92 314.6	Description Suitable for	Polarising filter panel for LPCVxx (50 % coverage, switchable) Material: coated glass LPCVxx

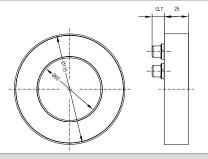
Accessories

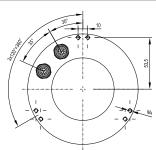
Illumination

Ring light for V10, V20, V50



Part number	Article number	Description	Angle bracket
LFR 115 WD-24-2L12	525-51150	Ring light,V10 /V20, white, diffuse, 12-pin	543-11015
LFR 115 RD-24-2L12	525-51151	Ring light,V10 /V20, red, diffuse, 12-pin	543-11015
LFR 115 ID-24-2L12	525-51152	Ring light,V10 /V20, infrared, diffuse, 12-pin*	543-11015
LFR 115 WK-24-2L12	525-51153	Ring light,V10 /V20, white, clear, 12-pin	543-11015
LFR 115 RK-24-2L12	525-51154	Ring light,V10 /V20, red, clear, 12-pin	543-11015
LFR 115 IK-24-2L12	525-51155	Ring light,V10 /V20, infrared, clear, 12-pin*	543-11015
		Does not require switching amplifier	





Spot illumination V10, V20, V50

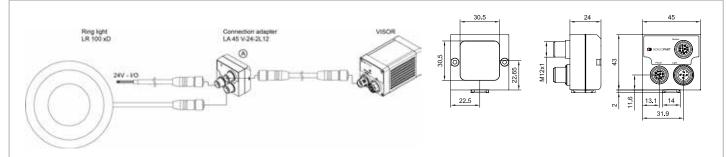


Part number	Article number	Description
LS 55 × 46 WK-24-A13 2L12 LS 55 × 46 RK-24-A13 2L12	532-51101 532-51102	Ring light, V10/V20, white, diffuse, 12-pin
LS 55 x 46 iRK-24-A13 2L12	532-51102	Ring light, V10/V20, red, diffuse, 12-pin Ring light, V10/V20, infrared, diffuse, 12-pin*
		Does not require switching amplifier

Connection adapter for illumination on V10,V20,V50



Part number	Article number	Description
LA45V-24-2L12	525-01001	V10 / V20 connection adapter for LED illumination with 5-pin M12 plug
LA45VT-24-2L12	525-01002	V10 / V20 connection adapter for LED illumination with 5-pin M12 plug, with trigger output



^{*}External IR illumination is only possible for IR types or C-Mount sensors.

LED ring lighting for the incidental illumination of objects in IP67-tight housings. No switching amplifier is required and cascading is possible.

Accessories





Part number	Article number	Description
M12 socket, 12-pin		Supply and I/O lines i.a. for V10, V20 shielded 360°, suitable for drag chains, suitable for robotics applications
C L12FG-S-2m-PUR	902-51801	2 m, straight, a-coded, PUR, IP 65 / IP 67 / IP 68
C L12FG-S-5m-PUR	902-51796	5 m, straight, a-coded, PUR, IP 65 / IP 67 / IP 68
C L12FG-S-10m-PUR	902-51797	10 m, straight, a-coded, PUR, IP 65 / IP 67 / IP 68
M12 socket, 3-pin		Supply and I/O lines i.a. for V10, V20 (3-pin - 24 V, GND, trigger) shielded, suitable for drag chains, suitable for robotics aplications
C L12/3FG-S-2m-PUR	902-51833	2 m, straight, a-coded, PUR, IP 65 / IP 67 / IP 68
C L12/3FG-S-5m-PUR	902-51834	5 m, straight, a-coded, PUR, IP 65 / IP 67 / IP 68
C L12/3FG-S-10m-PUR	902-51835	10 m, straight, a-coded, PUR, IP 65 / IP 67 / IP 68
M12 plug 4-pin, d-coding to RI45 plug		Ethernet lines i.a. for V 10, V 20, IO-Link master shielded 360°, suitable for drag chains, suitable for robotics applications
CI L4MG/RJ45G-GS-3m-PUR	902-51754	3 m, straight, d-coded, PUR, IP 65 / IP 67 / IP 68
CI L4MG/RJ45G-GS-5m-PUR	902-51782	5 m, straight, d-coded, PUR, IP 65 / IP 67 / IP 68
CI L4MG/RJ45G-GS-10m-PUR	902-51784	10 m, straight, d-coded, PUR, IP 65 / IP 67 / IP 68
M12 socker 4-pin to M12 socket 12-pin		llumination lines for V10,V20 shielded 360 °, suitable for drag chains
CB L12FS/L12FS-0,35m-GG-PUR	902-51841	0.35 m, M12 straight socket a-coded to 12-pin straight socket a-coded, PUR, IP 65 / IP 67 / IP 68
CB L12FS/L12FS-0,5m-GG-PUR	902-51806	0.5 m, M12 straight socket a-coded to 12-pin straight socket a-coded, PUR, IP 65 / IP 67 / IP 68
CB I 12FS/I 12FS-2m-GG-PUR	902-51807	2 m, M12 straight socket a-coded to 12-pin straight socket a-coded, PUR, IP 65 / IP 67 / IP 68

Please find further details and accessories in our online catalogue at https://www.sensopart.com/jdownloads/Gesamtkatalog/Sensor-Accessories

Calibration accessories for SensoPart vision sensors

Part number	Article number	Description	Тур
ZCP 50-13×15	533-11030	15×13 points, 50 mm × 37,9 mm	Standard
ZCP 100-13×15	533-11031	15×13 points, 100 mm × 75,8 mm	Standard
ZCP 200-13×15	533-11032	15×13 points, 200 mm × 151,7 mm	Standard
ZCP 500-13×15	533-11033	15×13 points, 500 mm × 379,2 mm	Standard
ZCP 50-13x15-X01	533-11037	15×13 points, crosshairs, 50 mm × 37,9 mm	X01
ZCP 100-13×15-X0	1 533-11038	15×13 points, crosshairs, 100 mm × 75,8 mm	X01
ZCP 200-13x15-X0	1 533-11039	15×13 points, crosshairs, 200 mm × 151,7 mm	X01
ZCP 500-13x15-X0	1 533-11040	15×13 points, crosshairs, 500 mm × 379,2 mm	X01
ZCP 100-13x15-X02	533-11035	15×13 points, fiducials, 100 mm × 75,8 mm	X02
ZCP 50-13x15-X03	533-11042	15×13 points, fitting holes, 50 mm × 37,9 mm	X03
ZCP 100-13x15-X0	533-11041	15×13 points, fitting holes, 100 mm × 75,8 mm	X03
ZCP 100-ECC200	533-11036	Calibration plate for Code Reader ECC200 quality parameters	-

The calibration plates are used for calibrating the VISOR® vision sensor.

Scaling, tilt angle against perpendicular view to the measurement plane or by lens distortion are all corrected.

a	153-13531		a [mm]	b [mm]	c [mm]	d [mm]	e Ø [mm]	t	Recommended field of view [mm]
0 0 0 0 0 0 0 0 0 0 0 0 0 0 0 0 0 0 0 0		ZCP 50-13×15	54	47				2	22 - 50
		ZCP 100-13×15	104	85				2	30 - 100
		ZCP 200-13×15	204	161				4	60 - 200
		ZCP 500-13×15	504	389				4	150 - 500

Supports calibration method "Calibration plate (Measurement)". Reference marks: none.

153-01300		a [mm]	b [mm]	c [mm]	d [mm]	e Ø [mm]	t [mm]	Recommended field of view [mm]
	ZCP 50-13×15-X01	98	54				2	22 - 50
	ZCP 100-13×15-X01	180	100				2	30 - 100
	ZCP 200-13×15-X01	340	176				4	60 - 200
	ZCP 500-13x15-X01	820	403				4	150 - 500

Supports calibration method "Calibration plate (Robotics)".

With the reference marks, a reference to the absolute coordinate system is established.

Reference marks: crosshairs.

PV-AW10IoT10.4TX(-V)



Display and configuration device for SensoPart vision sensors





PRODUCT HIGHLIGHTS

- Display and configuration device for SensoPart vision sensors and systems
- Suitable for installation in switching cabinet doors and operating panels
- Completely preconfigured

Functions	
Resolution	1024 × 768
Aspect ratio	4:3
Technology	TFT
Colors	16.2 millions
Backlight	LED
Backlight life time	30,000 h
Luminance 1)	350 cd/m ²
Contrast ratio 1)	1200 : 1
Operating system	Windows® 10 IoT

Electrical data		Mechanical data			
Operating voltage +U _B CPU USB Ethernet	24 V DC ± 20 % AMD® GX-415GA / Quad Core™ / 1.5 GHz 64 Bit / 2 MB Cache 2 × USB Host 3.0 2 × 1 Gbit Ethernet	Dimensions Enclosure rating Ambient temperature: operation Ambient temperature: storage Weight	266 × 213.2 × 52.4 mm IP 65 0 +50 °C -10 +70 °C 1700 g		
Communication Video Memory Storage	1 x RS232 1 x DVI-I 4 GB DDR3L 64 GB MLC				
BIOS	AMI BIOS, supports ACPI function				

¹ The values are refferring to the displays only


Part number	Article number	Description
PV-AW10IoT10.4TX	533-01031	Panel PC 10.4", Win10 IoT, XGA, Touch, front panel mount
PV-AW10IoT10.4TX-V	533-01032	Panel PC 10.4", Win10 IoT, XGA, VESA mount

Accessories	
Connection cable (Ethernet cable)	From Page A-34

We look ahead

Yesterday, today and in the future











"We gauge ourselves not by what is possible today, but by our vision of what can be achieved" – this has been our motto since the foundation of SensoPart in 1994. Our goal is to always be a step ahead and to be able to offer our customers the most innovative sensor for industrial automation.

True to this motto, we offer easy-to-integrate VISOR® vision sensors and compact laser sensors with outstanding background suppression made in Germany.

We still also have plenty of ideas for the future - watch this space.

SENSOR TECHNOLOGY

Light barriers
Diffuse sensors
Laser sensors
Miniature sensors
Distance sensors
Color sensors
Contrast sensors

Anti-collision sensors Slot sensors

Fiber-optic sensors Inductive sensors Ultrasonic sensors Vision sensors
Smart cameras
Vision systems
Object detection
Object measurement
Color detection
Code reading
Lighting
Lenses

Germany

SensoPart Industriesensorik GmbH Nägelseestraße 16 79288 Gottenheim Tel. +49 7665 94769-0 info@sensopart.de

France

SensoPart France SARL 11, rue Albert Einstein Espace Mercure 77420 Champs sur Marne Tel. +33 164 730061 info@sensopart.fr

Great Britain

SensoPart UK Limited Pera Business Park, Nottingham Road Melton Mowbray, Leicestershire LE13 0PB Tel. +44 1664 561539 uk@sensopart.com

USA

SensoPart Inc. 30600 Telegraph Rd. Suite 2345, Bingham Farms, MI, 48025 usa@sensopart.com

China

SensoPart China 202, No. 35, Lane 1555 West Jinshajiang Road, Jiading District 201803 Shanghai Tel. +86 21 69017660 china@sensopart.cn